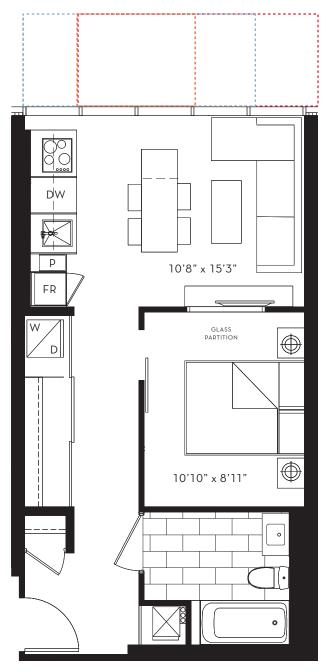
01 TOWER 1 BED / 512 SQ. FT.





BALCONY

BALCONY 32 SQ. FT.



FLOOR 12, 17, 26, 30

BALCONY 65 SQ. FT.



FLOOR 11, 15, 18, 19, 22, 23, 28, 29, 31

NO BALCONY



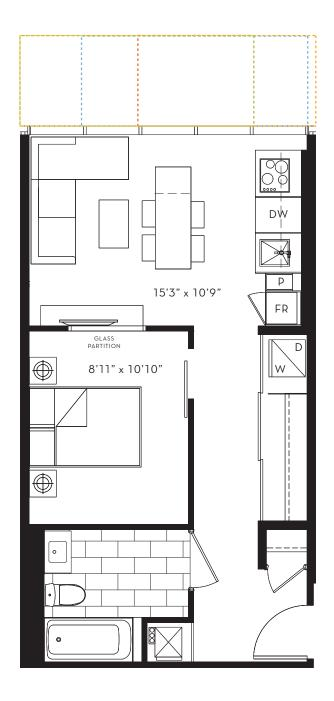
FLOOR 16, 21, 25, 32

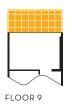
BALCONY 63 SQ. FT.





07 TOWER 1 BED / 504 SQ. FT.





BALCONY 120 SQ. FT.



FLOOR 10, 20, 27, 33

BALCONY 32 SQ. FT.



FLOOR 11, 15, 18, 19, 22, 23, 28, 29, 31

NO BALCONY



FLOOR 16, 21, 25, 32

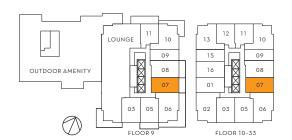
BALCONY 63 SQ. FT.



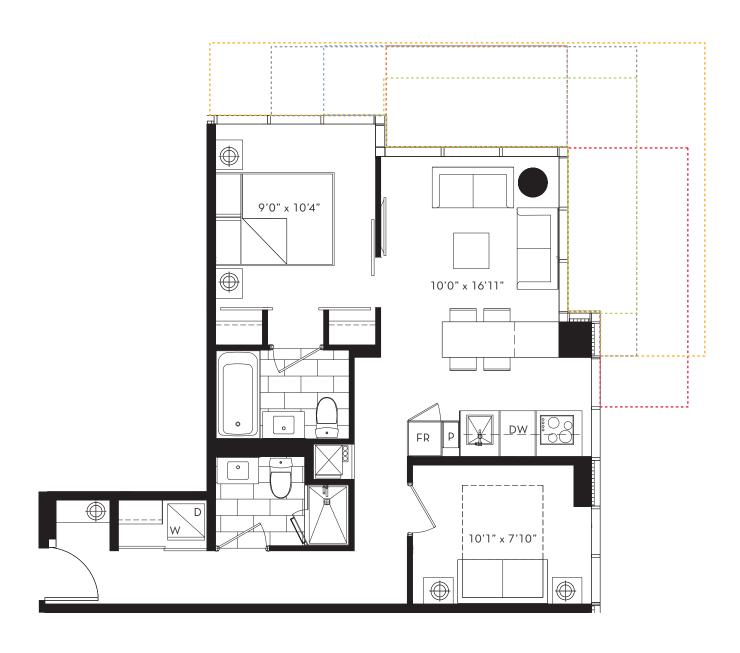
FLOOR 12, 17, 26, 30

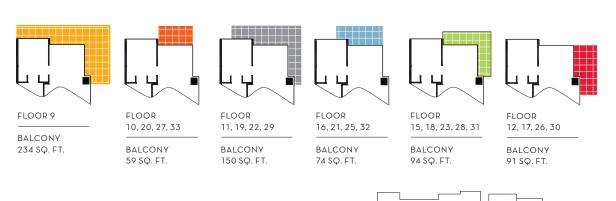
BALCONY 65 SQ. FT.





$10^{\frac{\text{TOWER}}{\text{JR. 2 BED}}}$

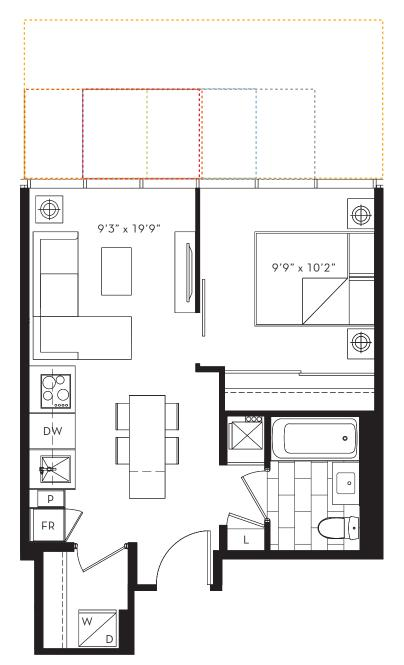






E.&O.E. Actual useable floor space within the unit may vary from the stated floor area on the plan. For more information on the method used for calculating the floor area to the unit, reference should be made to the Builder Bulletin No.22 published by TARION.

11 TOWER 1 BED / 467 SQ. FT.





FLOOR 9

BALCONY 179 SQ. FT.



FLOOR 10, 20, 27, 33

BALCONY 50 SQ. FT.



FLOOR 11, 19, 22, 29

BALCONY 65 SQ. FT.



FLOOR 16, 21, 25, 32

BALCONY 49 SQ. FT.



FLOOR 15, 18, 23, 28, 31

BALCONY 34 SQ. FT.



FLOOR 12, 17, 26, 30

BALCONY 32 SQ. FT.





